# FREE BREAKFAST!!!

BGSA

Figure Workshop April 8, 2015

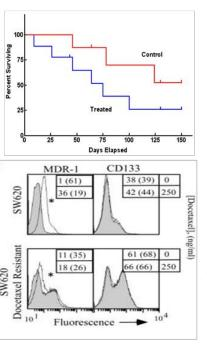
**PSC 124** 

9:30-12:00



Learn how to turn raw data into publishable figures using a variety of software!

All students, faculty and staff are welcome!!!



# 10:00am

### Charting Survival-

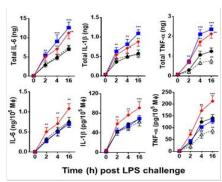
Using Microsoft Excel to construct a Kaplan-Meier Survival Curve

Presented by Joe Madden

## 10:30am

**Dissecting Tumors**—Identification of cell subsets using FACS

Presented by Samantha Simon



# Time (ii) post Er 3 challenge

### 11:00am

Immuno Plots— Using Graphpad

software in the study of inflammation

Presented by Niu Shuo

### 11:30am

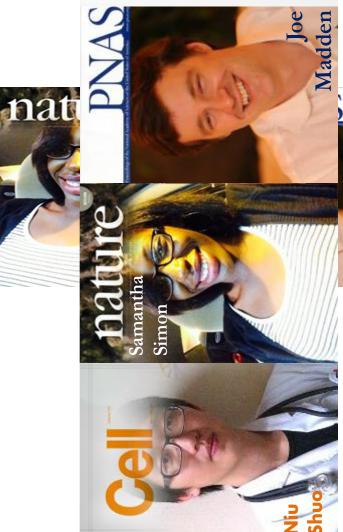
Picture Perfect-

Using Volocity software and Photoshop for IFA image processing

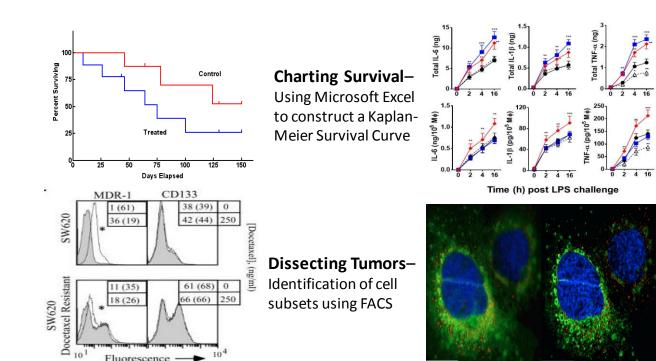
Presented by Joe Madden











Fluorescence -

Immuno Plots-

Picture Perfect-

Photoshop for IFA

image processing

**Using Volocity** 

software and

software in the study of

**Using Graphpad** 

inflammation